INVESTIS

FULL YEAR REPORT 2022

23 March 2023



Disclaimer

This communication contains specific forward-looking statements, beliefs or opinions, including statements with respect to objectives, which are based on current beliefs, expectations and projections about future events and assumptions of the management of Investis Holding SA ("Investis"), including, but not limited to statements including terms like "potential", "believes", "assumes", "expects", "forecast", "project", "may", "could", "might", "will" or formulations of a similar kind. In this communication, such forward-looking statements include, without limitation, statements relating to our financial condition, results of operations and business, performance or achievements and certain of our strategic plans and objectives. Such forward-looking statements are made on the basis of assumptions and expectations that Investis believes to be reasonable at this time, but may prove to be erroneous. Because these forward-looking statements are subject to risks and uncertainties, actual future results, the financial condition, the development or performance of Investis and/or its subsidiaries may differ materially from those expressed in or implied by the statements. Many of these risks and uncertainties relate to factors which are beyond Investis' ability to control or estimate precisely, such as future market conditions, currency fluctuations, the behaviour of other market participants, the actions of governmental regulators and other risk factors detailed in Investis' past and future filings and reports, including press releases, reports and other information posted on Investis' websites or in other form. Readers are cautioned not to put undue reliance on forward-looking statements which speak only of the date of this communication.

Investis disclaims any intention or obligation to update and revise any forward-looking statements, whether as a result of new information, future events or otherwise. It should be noted that past performance is not a guide to future performance. Please also note that interim results are not necessarily indicative of the full-year results. Rounding effects may occur. The representation of this financial information is based on hypothetical business events and facts and does not reflect Investis' actual asset, financial and income situation. The asset, financial and income situation of Investis in future financial statements and reports may substantially differ from the information provided herein. The reason for this is a string of factors, such as, for example, business developments, changes in the market, and in the legal, regulatory and/or economic framework, as well as amended accounting regulations. Persons requiring advice should consult an independent adviser and not treat the content of this communication as an advice relating to legal, taxation or investment matters.

This communication does not constitute an offer or an invitation for the sale or purchase of securities in any jurisdiction. This communication is neither an offering circular within the meaning of Article 652a of the Swiss Code of Obligations, nor a listing prospectus as defined in the listing rules of the SIX Swiss Exchange AG nor a prospectus under any other applicable laws.



Agenda



Highlights of FY 2022



Market trends



Financial overview FY 2022



Outlook

Q & A

Annexes



Highlights FY 2022

Excellent profitability and continued cash flow generation – very low LTV at 21% Unchanged dividend of CHF 2.50 proposed

Group

- Substantial increase in NAV per share to CHF 95.07 (+7.1%)
 excluding deferred taxes with regard to properties
- Revaluation effect and gain on sale of properties of CHF 131m
- Strong EBIT of CHF 180.4m
- Net profit excluding revaluation effects at CHF 94m (CHF 41m)

Properties

- Revaluation gains of CHF 67.2m (exceptionally high in 2021: CHF 184.1m)
- Very successful sale of 11 investment properties with gains of CHF 63.4mio
- Like for-like rental growth of +1.0%; +1.8% for residential properties
- Vacancy rate further reduced to 1.3%

Real Estate Services

- Top line growth +8.5% through acquisitions and organically
- Acquisition of Home Service and Aatest
- Further improved EBIT margin to an excellent 10.6%



Agenda



Highlights of FY 2022



Market trends



Financial overview FY 2022



Outlook

Q & A

Annexes



Lake Geneva region is a very attractive location

Migration/ Demography



- Net immigration in CH for 2022
 +81'345 on the higher end
- Net immigration in GE for 2022
 +5'881 or +1.1% of residential population
- Immigration expected to remain high

Construction activity



- Construction activity on the decline
- High entry hurdle for home ownership supports continuous demand for rented apartments
- High portion of letting vs buying
- Declining number of construction permits

Regulations



 Tax regime for corporations in the Lake Geneva region among the most attractive Capital Markets

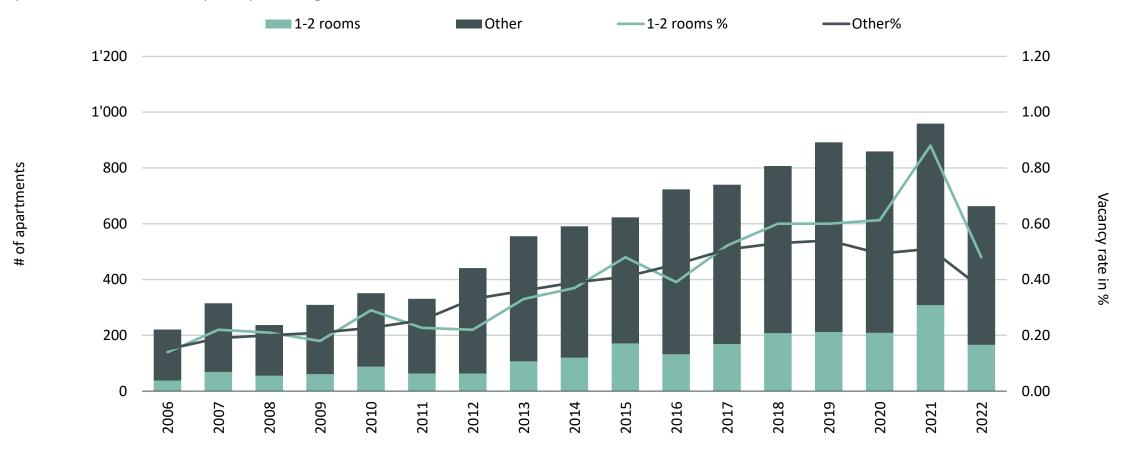


- Evolution of interest rates will depend on:
 - the development of inflation
 - on the stability of the financial markets



Geneva's vacancy is getting even more scarce across all segment sizes

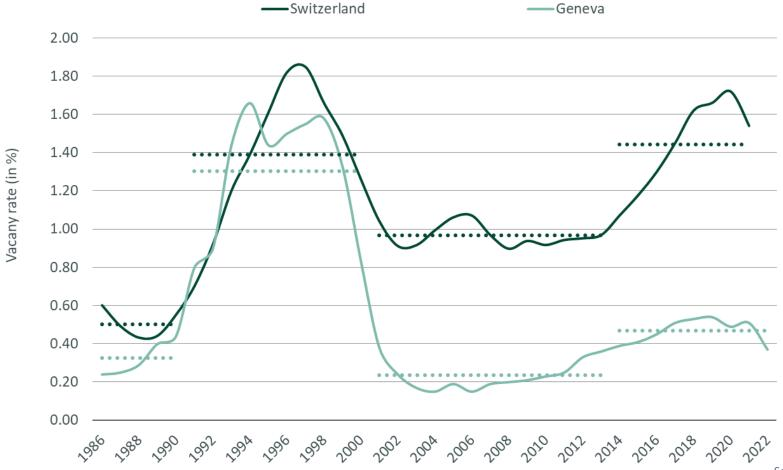
Apartments available and vacancy rate by sizer categories in the canton of Geneva





..... and at national level, Geneva stands well below Swiss average

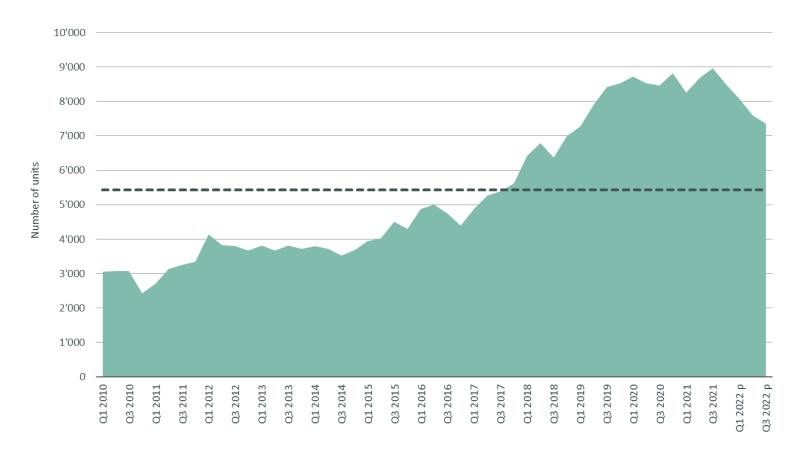
Housing vacancy rate in the Canton of Geneva and in Switzerland





..... with strong absorption rates and new housing projects slowing down

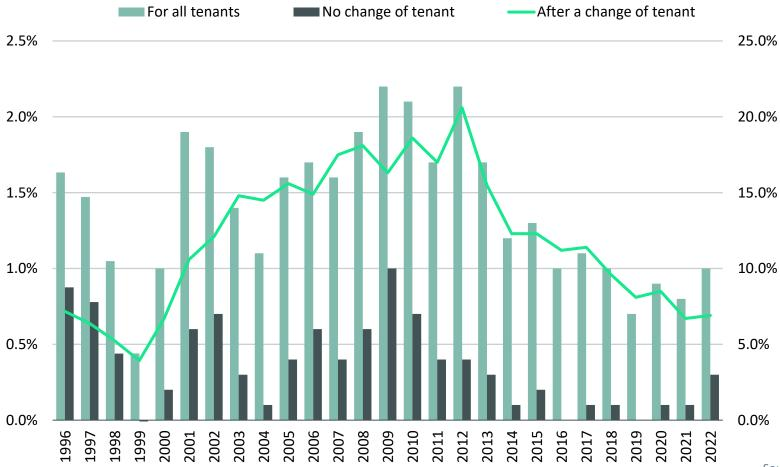
Housing space under construction in the Canton of Geneva





Rents growing by +7% between 2021 and 2022 upon change of tenant in Geneva

Evolution of effective rents based on current leases ("free" rental market, excluding new apartments)





Sharp decline in investment volumes

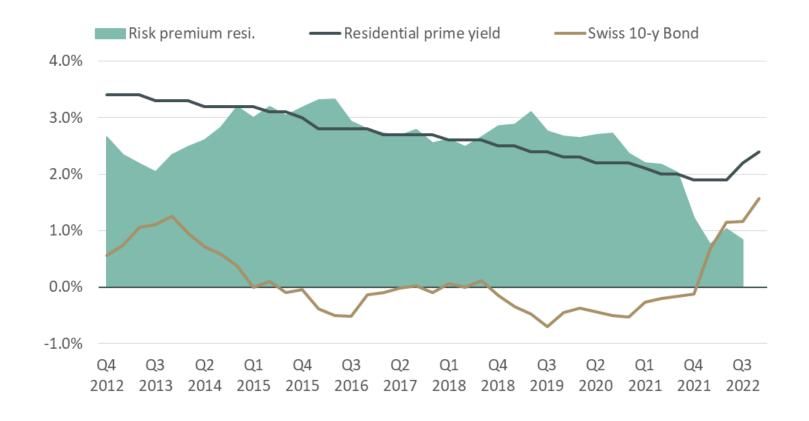




Real Estate Market in Switzerland

Residential yields: upward pressure from rising interest rates

Reduced spread with prime residential yield following the three hikes in interest rates by the SNB

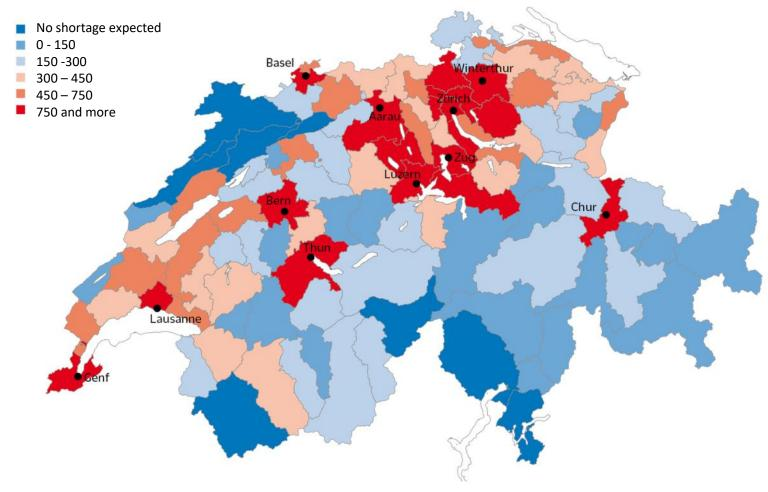




Source: CBRE, SNB, Feb 2023

Real Estate Market in Switzerland

As of 2026 a shortage of 50'000 apartments is expected mainly in the red areas





Source: WP & NZZaS Feb 2023

Market outlook: price adjustments could be partly offset by strong market fundamentals

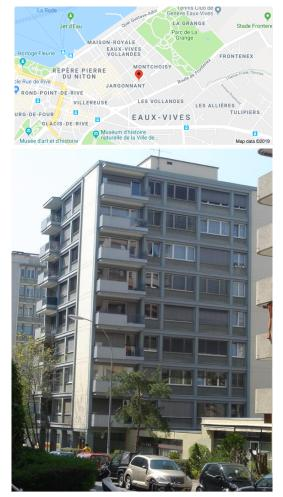
- Yield de-compression has started in 2nd HY 2022 as a result of rising interest rates and decreasing volume of capital
 to be invested into real estate
- Residential vacancy rates are among the lowest in the country and expected to trend down even further
- Obtaining building permits is getting increasingly difficult and rising construction costs are translating into slower new construction activity
- Demographic growth is expected to remain solid being among the highest rates in Europe
- Those favourable market dynamics are supportive of further rental growth going forward
- Swiss market fundamentals remain strong, especially in the Lake Geneva region
- Residential portfolios have proven more resilient than commercial and mixed portfolios overall

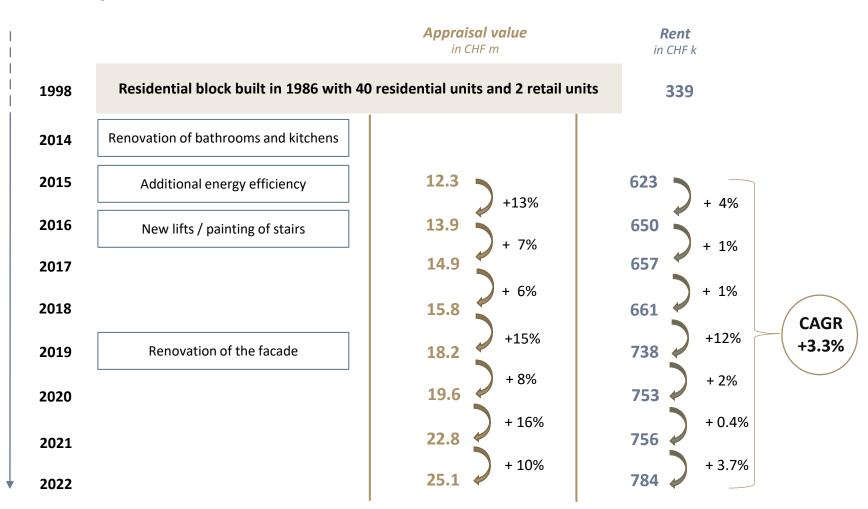


Source: CBRE, BNS, February 2023

Strategy: Buy and hold while improving tenant comfort

Rue du Nant 30 – Geneva – Acquisition in December 1998







REAL ESTATE GROUP

FULL-YEAR 2022 RESULTS - IR PRESENTATION - 23 MARCH 2023

Investis' position in the Real Estate Market in Switzerland is unique

- Active in markets where there is a constant situation of undersupply
 - Low vacancy rates
- Focus on middle segment of the market no luxury homes
- Number of residential properties in city centers does not grow
- Highest demand
- Higher rental growth
- Highest average asking rents per square meter
- Fundamentals remain strong



Rue Charles-Cusin 10, 1201 Geneva Freshly renovated



Agenda



Highlights of FY 2022



Market trends



Financial overview FY 2022



Outlook



Annexes



Solid operating results coupled with revaluation effects and gains on sale of properties

Substantial increase in NAV to CHF 95.07 per share excluding deferred taxes (+7.1%)

Investis Group:

- Revenue of CHF 228m (FY 2021: CHF 216m) a 5.3% growth despite the sale of properties
- EBITDA before revaluations/disposals unchanged at CHF 54m
- Revaluation gains of CHF 67.2m / very successful sale of properties generated profits of CHF 63.4m
- Excellent net profit of CHF 152m (CHF 201m exceptionally higher revaluation gains in 2021)
- Gross LTV low at 21.2% (37.4%)
- Equity ratio at a very strong 67%

Properties:

- Portfolio value at CHF 1,508m
- Like-for-like rental growth +1.0%
- Low vacancy rate at 1.3%

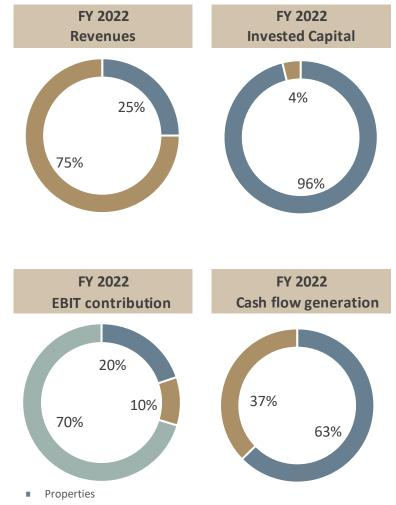
Real Estate Service:

- Acquisition of Home Service and Aatest in 1stHY 2022
- Rents under Management in PM up to CHF 1.58 bln
- Excellent EBIT margin at 10.6% (9.3%)



Investis Group: Overview on the excellent financial performance FY 2022

(CHFm)	FY 2022	Δ in %	FY 2021	FY 2020	FY 2019
Revenue	227.5	5.3	216.0	178.7	187.5
EBITDA before revaluations/disposals	53.5	-0.3	53.7	45.5	46.7
Income from revaluations	67.2	-63.5	184.1	79.4	56.6
Income from disposal of properties	63.4	n/a	1.1	14.0	8.2
EBIT	180.4	-23.3	235.1	136.2	127.2
Financial result	-2.4	n/a	-1.2	-3.5	0.7
Income taxes	-26.1	-21.4	-33.2	-19.1	45.0
Net profit	151.8	-24.3	200.7	113.6	172.8



- Real Estate Services
- Revaluation and disposal effect



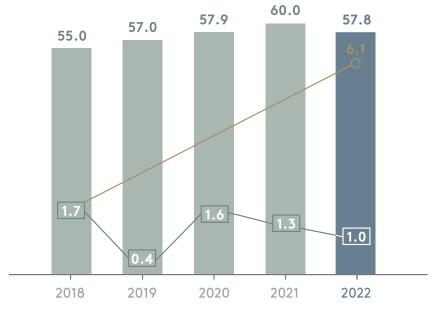
Properties: slightly lower top line due to successful sale of eleven residential properties

EBIT enhanced by revaluation effects and sales >20% above their book value

(CHFm)	FY 2022	Δ in %	FY 2021	FY 2020	FY 2019
Revenue	57.8	-3.7	60.0	57.9	57.0
EBITDA before revaluations/disposals	36.8	-7.9	40.0	37.2	37.8
Income from revaluations / from disposal of properties	130.6	-29.5	185.2	93.4	64.8
EBIT	167.3	-25.7	225.1	130.6	102.5

- Like-for-like rental growth +1.0% (31.12.2021: +1.3%);
 - in residential +1.8%
- Yearly compound like-for-like rental growth of 1.2% over the last five years
- Lowered vacancy ratio to 1.3% (31.12.2021: 2.2%)
- Average real discount rate at 2.74% (2.84% at 31.12.2021) (nominal +1.0%)
- Gross rental income up to CHF 53.9m (CHF 64.2m at 31.12.2021)

Revenue and like-for-like rental growth (Revenue in CHFm)

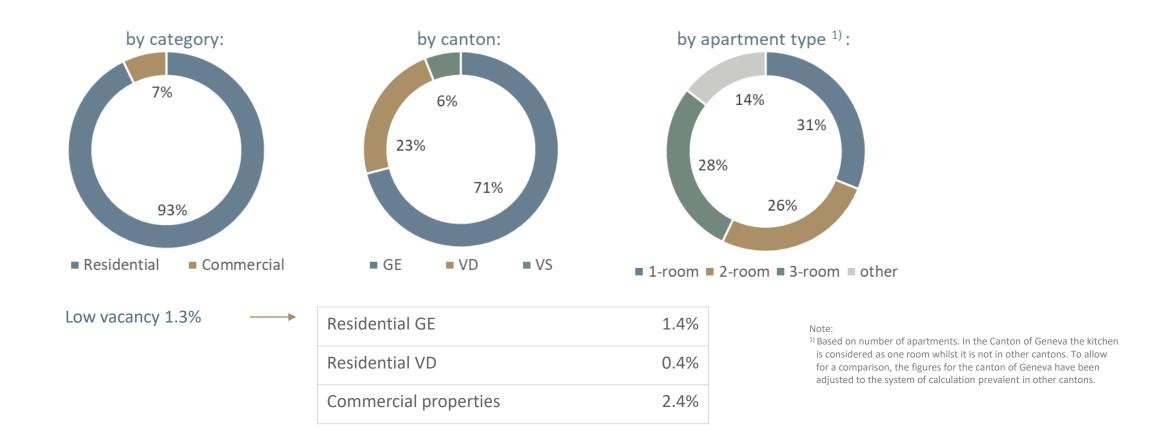


-U- Like-for-like rental growth in %
-O- Like-for-like CAGR of 1.2%



Properties: vacancy rate at lowest level – almost exclusively for renovations

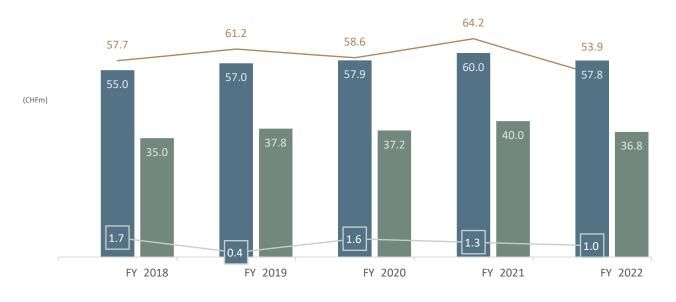
Property Portfolio: 149 buildings – 2,445 residential units – value CHF 1,508m





Properties: targeted like-for-like rental growth achieved year on year

Still room for further rental growth





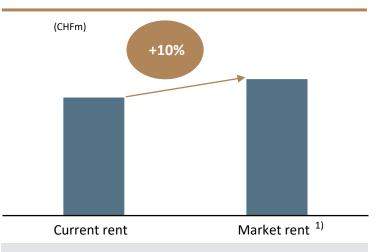
EBITDA before revaluations/disposals

—— Gross rental income as at 31.12.

—■— Like-for-like rental growth in %







74% of our residential and commercial rental contracts are indexed to the CPI (Swiss Consumer Price Index)

11% tenant turnover representing opportunities to increase rents to market level

Target: 1-2% yearly like-for-like rental growth

Note:

1) Based on CBRE appraisal FY 2022

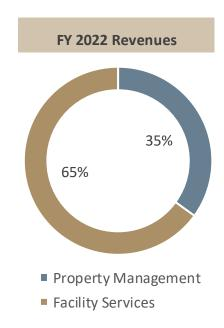
Real Estate Services: increases its contribution to the Group's EBITA

Excellent EBIT margin achieved again

(CHFm)	FY 2022	Δ in %	FY 2021	FY 2020	FY 2019
Revenue	173.5	+8.5	159.8	124.6	136.0
EBIT	18.4	+23.3	14.9	10.8	11.5
EBIT margin	10.6%		9.3%	8.6%	8.4%



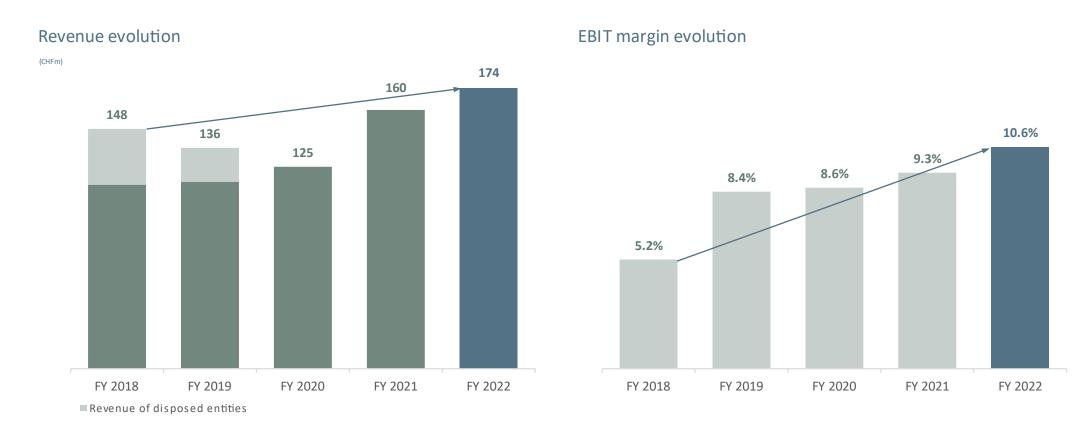
- Integration is ongoing and well on track
- Pleasing growth of rents under management to CHF 1.58 bln (vs CHF 1.51 bln of 31.12.2021)
- EBITDA contribution of the segment at around 40% (Group EBITDA before revaluations/disposals)





Real Estate Services: development over the years

Steady growth of top line and much improved profitability





Investis Group: Excellent Net profit

EPS at CHF 11.90

(CHFm)	FY 2022	Δ in %	FY 2021	FY 2020	FY 2019
EBIT	180.4	-23.3	235.1	136.2	127.2
Financial income	0.4	-87.8	3.2	0.5	5.8
Financial expenses	-2.8	-35.7	-4.4	-4.0	-5.2
EBT	178.0	-23.9	233.9	132.7	127.9
Income taxes	-26.1	-21.4	-33.2	-19.1	45.0 ¹⁾
Income tax rate	14.7%	n/a	14.2%	14.4%	n/a
Net profit	151.8	-24.3	200.7	113.6	172.8

¹⁾ Tax income in 2019 due to the implementation of the TRAF tax reform in Canton of GE

- Lower financial expenses due to lower interest costs, repayment of short-term and flexible financing
- Tax rate unchanged below 15%
- EPS at CHF 11.90 (CHF 15.74 in 2021)
- Net profit excluding revaluation effect came to CHF 93.8 (CHF 41.3m in 2021)



Solid capital structure and increased investment power

Strong balance sheet – reduced financial debt – LTV of 21%

Balance Sheet (CHFm)	31.12.2022	Δ in %	31.12.2021	31.12.2020	31.12.2019
Cash and cash equivalents	4	-22.1	5	15	66
Properties portfolio	1'508	-13.1	1'735	1'490	1'438
Total assets	1'597	-12.3	1'821	1'556	1'566
Financial liabilities	319	-50.8	649	560	660
Deferred tax liabilities 1)	143	-13.4	165	138	127
Shareholders' equity	1'070	+10.5	968	822	740

Debt structure (CHFm)	31.12.2022
Bonds	255
Private placement	0
Current bank loans (Credit lines used)	64
Total Financial liabilities	319

Credit lines unused (CHFm) 3	17
------------------------------	----

Gross LTV ²⁾	21%	37%	38%	46%
Equity ratio	67%	53%	53%	47%
Average interest expense	0.36%	0.41%	0.53%	0.59%
Interest coverage ratio	68.7x	17.2x	18.2x	20.8x
Average maturity (in months)	13	14	17	26

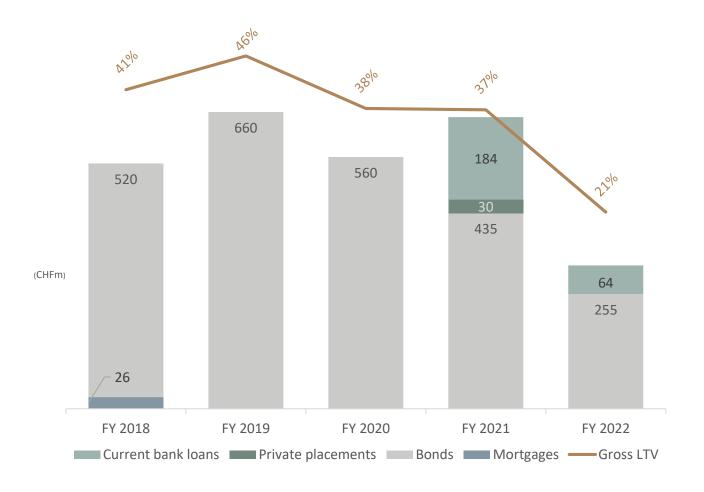
(CHF)	31.12.2022
NAV per share	83.96

Note: (1) Not discounted. (2) Interest-bearing financial liabilities over property portfolio.

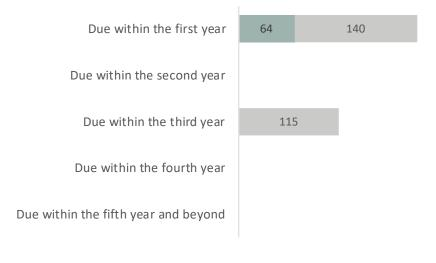


Debt structure – no properties are pledged to secure available credit lines

Strategy of a low LTV of around 40% unchanged since IPO



Maturity of financial liabilities as at 31.12.2022





Agenda



Highlights of FY 2022



Market trends



Financial overview FY 2022



Outlook

Q & A

Annexes



ESG

Responsible and sustainable action is anchored in the strategy

- Energetic consumption analysis monitored for the third consecutive year
- Focus on energetic renovations to improve CO² footprint of the buildings
- As of 2022 Investis is participating in SSREI (Swiss Sustainable Real Estate Index) contributing in promoting transparency and comparability in the Swiss real estate market
- Over 90% of the portfolio is residential and mostly in central locations
- 1.8% of the total property portfolio, 69 apartments in the City of Geneva, is rented to Hospice Général the second single largest tenant (Social housing)
- Improving the comfort of the tenants through interior renovations



Outlook 2023

Residential properties market in CH has solid fundamentals despite rising interest rates

- Demand for residential properties in prime Swiss locations will remain healthy and strong
 - Net migration into Switzerland and especially into the Lake Geneva region remains an important driver and is expected to further grow
 - (+>81'000 for Switzerland in 2022 according to BfS, which corresponds to approx. 37'000 apartments needed)
 - The residential market is expected to be short of 50'000 apartments by 2026, especially in central locations (source: WP)
 - Construction activity continues to decline due to rising interest rates, long approval procedures
- Manage the portfolio through targeted acquisitions
- Real Estate Services to be further developed with a consolidation of margins as well as further push on digitalisation
- Low debt, strong balance sheet, aiming at low funding costs



Why to invest in INVESTIS?

- Quality of the portfolio with well-maintained properties
- Largest listed residential property owner in the undersupplied Lake Geneva region
 - sustained demand, high return, low vacancies
 - continuous rent potential of +10%
 - low exposure in commercial properties → lower cyclicality
- High barriers of entry for new market players in Investis' key markets
- Leading position in the Real Estate Services business across Switzerland
 - diversified business model with a focus on recurring, contract-based revenues
- Solid balance sheet conservative financing increased investment power
- Earned dividend with operating cashflow
- Experienced and proven management



Agenda







Market trends



Financial overview FY 2022



Outlook

Q&A

Annexes

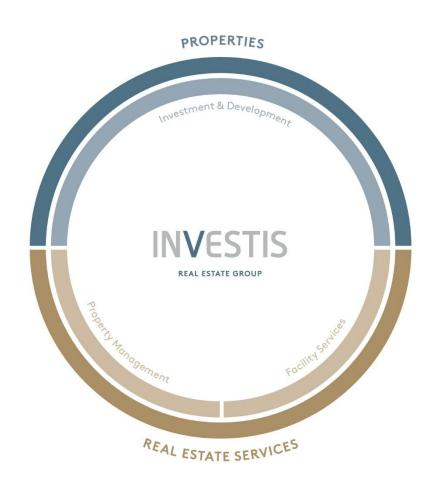


INVESTIS

THANK YOU FOR YOUR ATTENTION



Investis Group is a leading Swiss residential property company in the Lake Geneva region and a national Real Estate Services provider



Strategy and investment policy

- Focus on residential properties in GE and VD
- Buy and hold
- Growth through realisation of rent potential
- Expansion of portfolio through targeted acquisitions
- Continuous reduction on developments
- Profitable revenue growth in both activities
- Focus on institutional clients
- In PM: Focus on national recurring services
- In FS: Growth through organic and targeted bolt-on acquisitions



Fundamental business strengths

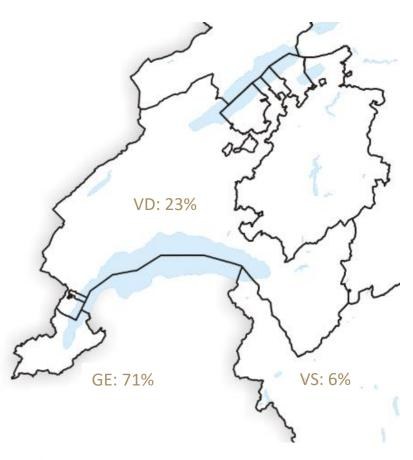
Value proposition

PROPERTIES	PROPERTIES REAL ESTATE SERVICES		
Pure Swiss player			
Stable financing and financial flexibility to take advantage of market opportunities			
Established position with high barriers to	o entry and differentiated success factors		
Highly entrepreneurial management wit	h a track record of value creating growth		
Attractive and stable return profile			
Largest listed residential portfolio in the Swiss market	Nationwide service with own local offices in both activities		
Robust and well-maintained portfolio focused on the Lake Geneva region – first class location quality	Top-tier Property Management activity with largest diversified customer base of institutional clients		
Low vacancy rates	Leading Facility Services activities		
Value creation through execution on rent upside potential	Digitalisation leads to greater efficiency — enhanced quality and innovative products		



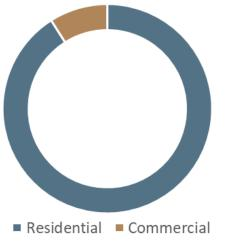
Very focused and attractive portfolio around the Lake Geneva

Strategy buy and hold – continuous realisation of rent upside potential



Focus is on:

- Residential
 - 93% Residential
 - 7% Commercial



- Lake Geneva region
- Middle segment (no luxury apartments)
- Low vacancy rates



Real Estate Services: active nationwide with well-known brands

Focus on two Activities and two national brands for

PROPERTY MANAGEMENT Property management Co-ownership associations Center management Letting management Brokerage Construction management PRIVERA For spaces and people Property Management Facility Services

FACILITY SERVICES

- Caretaking services
- Cleaning services
- Building technology
- Technical services
- Concierge services
- Façade cleaning
- Clean room competence center
- Asbestos analysis















Property Management – focused on recurring contracts

WHO WE ARE



Independent real estate services provider



Everything from one source



Active across Switzerland



Covering the life cycle of a property

PRIVERA For spaces and people



12 sites



400 FTE



30 years of experience



5 business lines



Facility Services – hauswartprofis/conciergepro

WHO WE ARE



Independent facility services provider



Future-oriented systems



Active across Switzerland



Competent staff



13 sites



550 FTE



32 years of experience



Over 2,000 properties







Facility Services – rohr ag

WHO WE ARE



Brand promise "guaranteed clean"



Maintenance cleaning and cleaning of windows, facades and cleanrooms



Active throughout Switzerland

rohrag garantiert sauber.



8 sites



420 FTE



92 years of experience



Facility Services – home service

WHO WE ARE



Experienced facility services provider



Digitalised processes



Active in the canton of Zurich and North East Switzerland



Committed employees



FACTS AND FIGURES



3 sites



130 FTE



> 35 years of experience



> 2,400 properties



FULL-TEAM ZUZZ NEDULID = IN PNEDEINTATION = ZD IVIANUN ZUZD

Facility Services – analysis LAB

WHO WE ARE



Specialist for the analysis of building pollutants in all sorts of matrices and in the air



Swiss leader



Active across Switzerland



Swiss accreditation

FACTS AND FIGURES



3 main laboratories 8 further locations 3 partner laboratories



22 FTE



6 business lines



analysis

Facility Services – aatest

WHO WE ARE



Specialist with > 30 years of experience with asbestos



Diagnostic technician for building pollutants



Experts in microscopy and building materials



Swiss accreditation





One site



4 special workstations



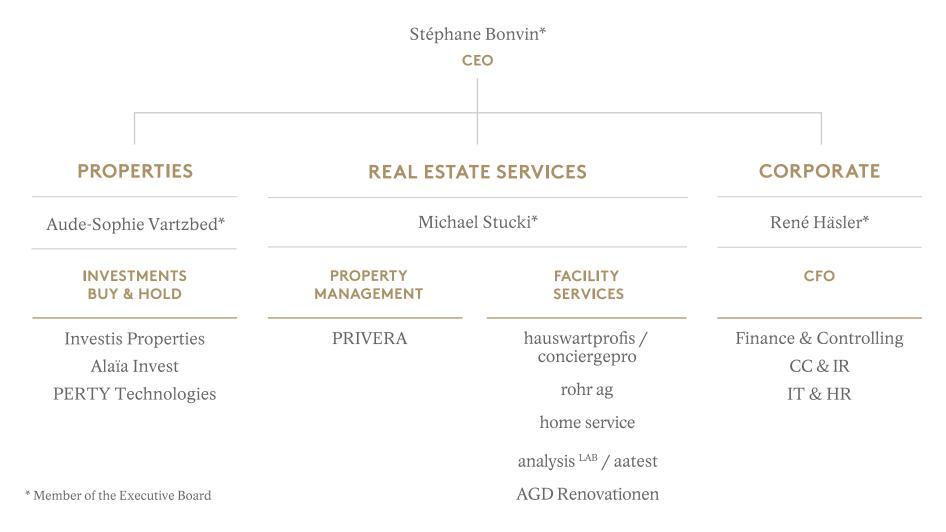
3 light microscopes and 1 electron microscope



5 FTE



Organisation





INVESTIS

THANK YOU FOR YOUR ATTENTION

